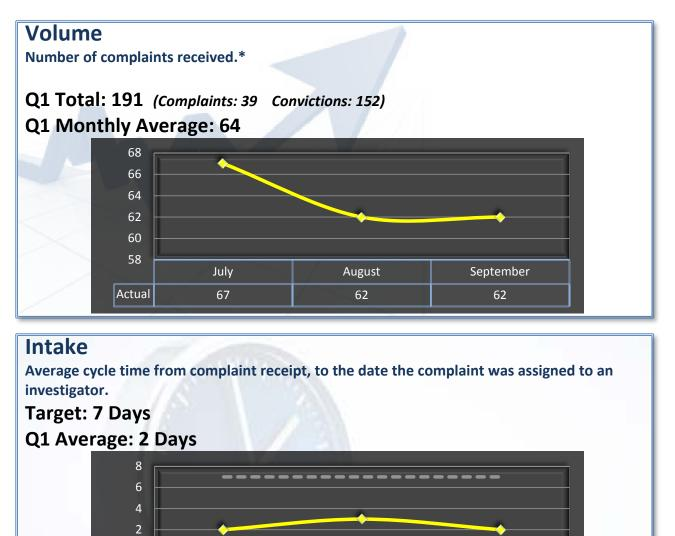
Department of Consumer Affairs Respiratory Care Board of California

Performance Measures

Q1 Report (July - Sept 2010)

To ensure stakeholders can review the Board's progress toward meeting its enforcement goals and targets, we have developed a transparent system of performance measurement.

These measures will be posted publicly on a quarterly basis. In future reports, additional measures, such as consumer satisfaction and complaint efficiency, will also be added. These additional measures are being collected internally at this time and will be released once sufficient data is available.



August

September

7

2

*"Complaints" in these measures include complaints, con	onvictions, and arrest reports.
---	---------------------------------

July

7

2

0

Target

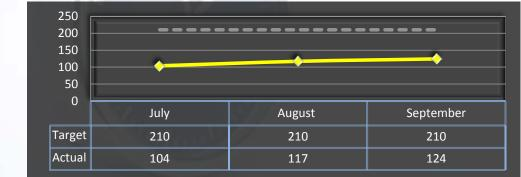
Actual

Intake & Investigation

Average cycle time from complaint receipt to closure of the investigation process. Does <u>not</u> include cases sent to the Attorney General or other forms of formal discipline.

Target: 210 Days

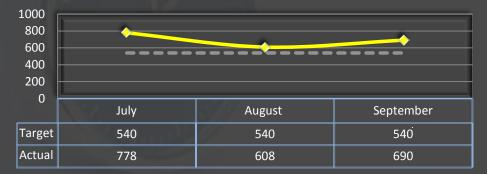
Q1 Average: 113 Days



Formal Discipline

Average cycle time from complaint receipt to closure, for cases sent to the Attorney General or other forms of formal discipline.

Target: 540 Days Q1 Average: 692 Days



Probation Intake

Average number of days from monitor assignment, to the date the monitor makes first contact with the probationer.

Target: 6 Days Q1 Average: N/A

The Board did not report any probation monitoring data this quarter.

Probation Violation Response

Average number of days from the date a violation of probation is reported, to the date the assigned monitor initiates appropriate action.

Target: 10 Days Q1 Average: N/A

The Board did not report any probation violation data this quarter.