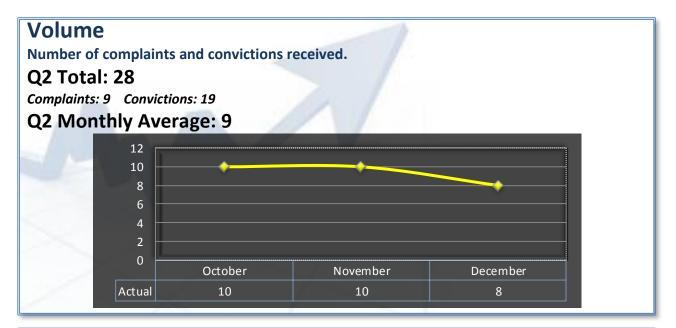
Department of Consumer Affairs Dental Hygiene Committee of California

Performance Measures

Q2 Report (October - December 2010)

To ensure stakeholders can review the Committee's progress toward meeting its enforcement goals and targets, we have developed a transparent system of performance measurement. These measures will be posted publicly on a quarterly basis.

In future reports, the Department will request additional measures, such as consumer satisfaction. These additional measures are being collected internally at this time and will be released once sufficient data is available.

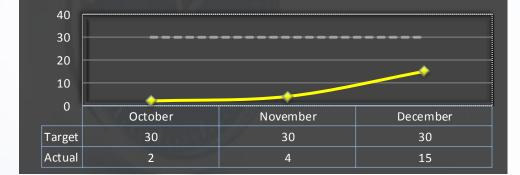


Intake

Average cycle time from complaint receipt, to the date the complaint was assigned to an investigator.

Target: 30 Days

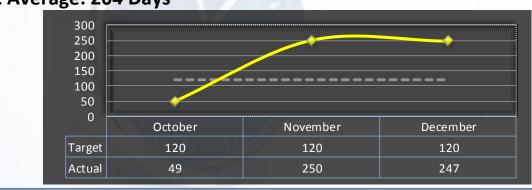
Q2 Average: 6 Days



Intake & Investigation

Average cycle time from complaint receipt to closure of the investigation process. Does <u>not</u> include cases sent to the Attorney General or other forms of formal discipline.

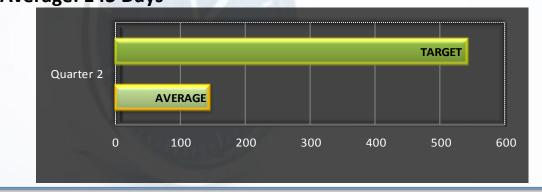
Target: 120 Days Q2 Average: 204 Days*



Formal Discipline

Average number of days to complete the entire enforcement process for cases resulting in formal discipline. (Includes intake and investigation by the Committee, and prosecution by the AG)

Target: 540 Days Q2 Average: 143 Days



Probation Intake

Average number of days from monitor assignment, to the date the monitor makes first contact with the probationer.

Target: 10 Days Q2 Average: N/A

The Committee did not contact any new probationers this quarter.

*DHCC was not established until July of 2009. Data in PM3 includes several cases which were submitted to the Department prior to DHCC's existence.

Probation Violation Response

Average number of days from the date a violation of probation is reported, to the date the assigned monitor initiates appropriate action.

Target: 10 Days Q2 Average: N/A

The Committee did not handle any probation violations this quarter.