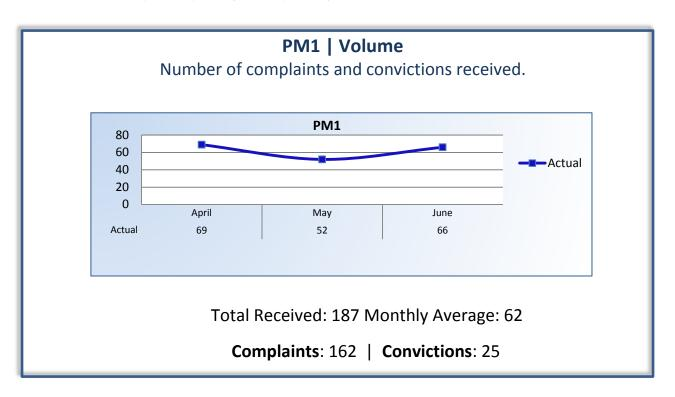
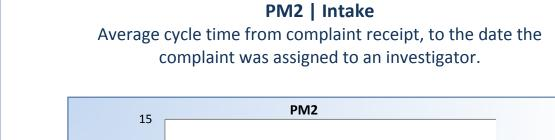
# **Board of Psychology**

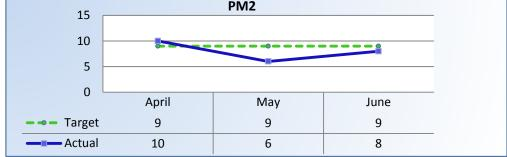
# **Performance Measures**

Q4 Report (April - June 2014)

To ensure stakeholders can review the Board's progress toward meeting its enforcement goals and targets, we have developed a transparent system of performance measurement. These measures will be posted publicly on a quarterly basis.







Target Average: 9 Days | Actual Average: 8 Days

#### PM3 | Intake & Investigation

Average cycle time from complaint receipt to closure of the investigation process. Does not include cases sent to the Attorney General or other forms of formal discipline.

Consistent data not yet available from BreEZe.

Target Average: 80 Days | Actual Average: N/A

## **PM4 | Formal Discipline**

Average number of days to complete the entire enforcement process for cases resulting in formal discipline. (Includes intake and investigation by the Board and prosecution by the AG).

Consistent data not yet available from BreEZe.

Target Average: 540 Days | Actual Average: N/A

## **PM7** | Probation Intake

Average number of days from monitor assignment, to the date the monitor makes first contact with the probationer.

The Board did not report contact any new probationer this quarter.

Target Average: 7 Days | Actual Average: N/A

#### **PM8** | Probation Violation Response

Average number of days from the date a violation of probation is reported, to the date the assigned monitor initiates appropriate action.

The Board did not report any new probation violations this quarter.

Target Average: 10 Days | Actual Average: N/A