
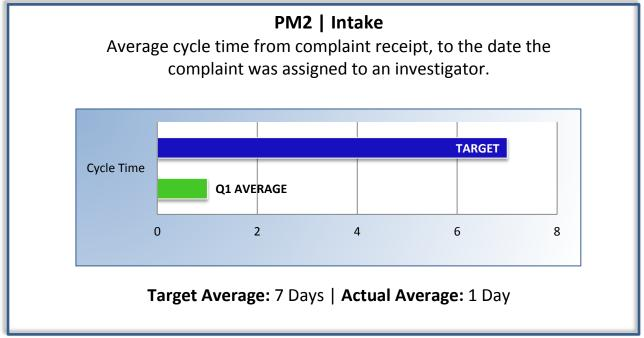
# Landscape Architects Technical Committee

## **Performance Measures**

Q1 Report (July - September 2015)

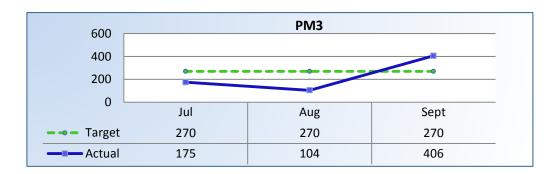
To ensure stakeholders can review the Committee's progress toward meeting its enforcement goals and targets, we have developed a transparent system of performance measurement. These measures will be posted publicly on a quarterly basis.





#### PM3 | Intake & Investigation

Average number of days to complete the entire enforcement process for cases not transmitted to the AG. (Includes intake and investigation)



Target Average: 270 Days | Actual Average: 286 Days

#### **PM4 | Formal Discipline**

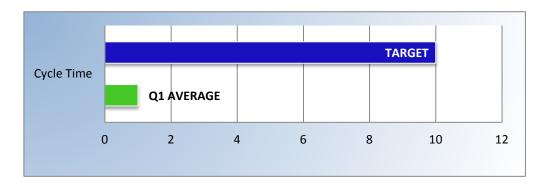
Average number of days to complete the entire enforcement process for cases transmitted to the AG for formal discipline. (Includes intake, investigation, and transmittal outcome)

The Committee did not have any cases closed in formal discipline this quarter.

Target Average: 540 Days | Actual Average: N/A

### **PM7** | Probation Intake

Average number of days from monitor assignment, to the date the monitor makes first contact with the probationer.



**Target Average:** 10 Days | **Actual Average:** 1 Day

#### **PM8 | Probation Violation Response**

Average number of days from the date a violation of probation is reported, to the date the assigned monitor initiates appropriate action.

The Committee did not have any probation violations this quarter.

Target Average: 15 Days | Actual Average: N/A