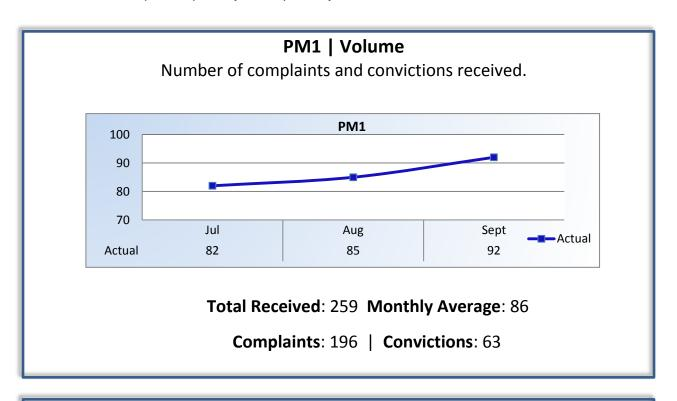
#### **Department of Consumer Affairs**

# Physical Therapy Board of California

## **Performance Measures**

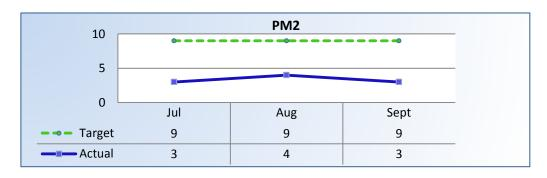
Q1 Report (July - September 2015)

To ensure stakeholders can review the Board's progress toward meeting its enforcement goals and targets, we have developed a transparent system of performance measurement. These measures will be posted publicly on a quarterly basis.



## PM2 | Intake

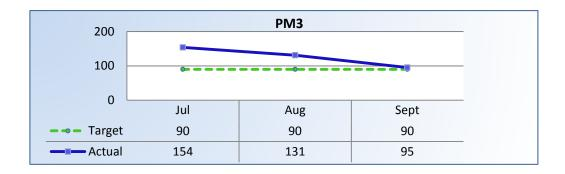
Average cycle time from complaint receipt, to the date the complaint was assigned to an investigator.



Target Average: 9 Days | Actual Average: 3 Days

#### PM3 | Intake & Investigation

Average number of days to complete the entire enforcement process for cases not transmitted to the AG. (Includes intake and investigation)

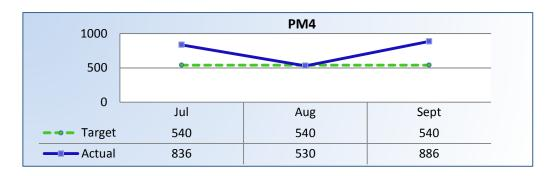


Target Average: 90 Days | Actual Average: 132 Days

### **PM4 | Formal Discipline**

Average number of days to complete the entire enforcement process for cases transmitted to the AG for formal discipline.

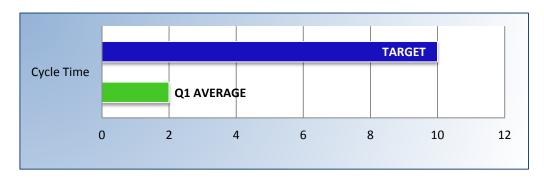
(Includes intake, investigation, and transmittal outcome)



Target Average: 540 Days | Actual Average: 758 Days

#### **PM7** | Probation Intake

Average number of days from monitor assignment, to the date the monitor makes first contact with the probationer.



**Target Average:** 10 Days | **Actual Average:** 2 Days

#### **PM8 | Probation Violation Response**

Average number of days from the date a violation of probation is reported, to the date the assigned monitor initiates appropriate action.

The Board did not have any new probation violations this quarter.

Target Average: 7 Days | Actual Average: N/A