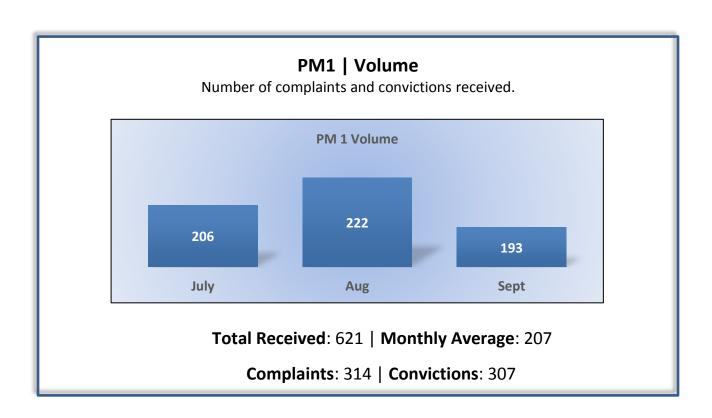
# California Board of Behaviorial Sciences

## **Enforcement Performance Measures**


Q1 Report (July - September 2017)

To ensure stakeholders can review the Board's progress toward meeting its enforcement goals and targets, we have developed a transparent system of performance measurement. These measures will be posted publicly on a quarterly basis.





Number of complaints closed or assigned to an investigator.



Total: 638 | Monthly Average: 213

#### PM2 | Intake – Cycle Time


Average number of days from complaint receipt, to the date the complaint was closed or assigned to an investigator.



Target Average: 5 Days | Actual Average: 5 Days

#### PM3 | Investigations - Volume

Number of investigations closed (not including cases transmitted to the Attorney General).

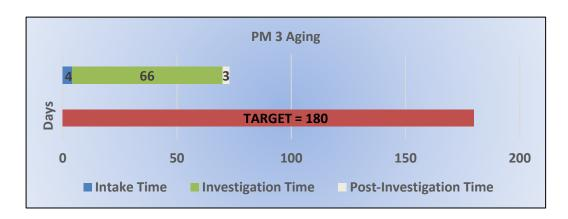


**Total:** 566 | Monthly Average: 189

#### PM3 | Investigations - Cycle Time<sup>1</sup>

Average number of days to complete the entire enforcement process for cases not transmitted to the Attorney General.

(Includes intake and investigation)

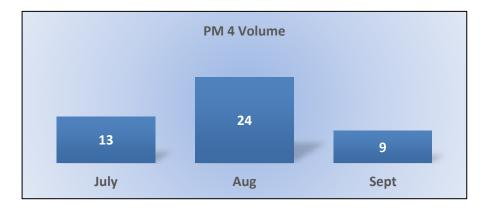


**Target Average:** 180 Days | **Actual Average:** 73 Days

<sup>&</sup>lt;sup>1</sup> Due to rounding, there might be small discrepancies between the PM3 "Actual Average", and the sum of the individual case stages (i.e., Intake time + Investigation time + Post-Investigation time).

#### PM4 | Formal Discipline - Volume

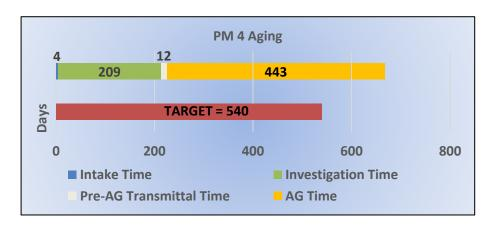
Cases closed after transmission to the Attorney General for formal disciplinary action. This includes formal discipline, and closures without formal discipline (e.g., withdrawals, dismissals, etc.).



Total: 46 | Monthly Average: 15

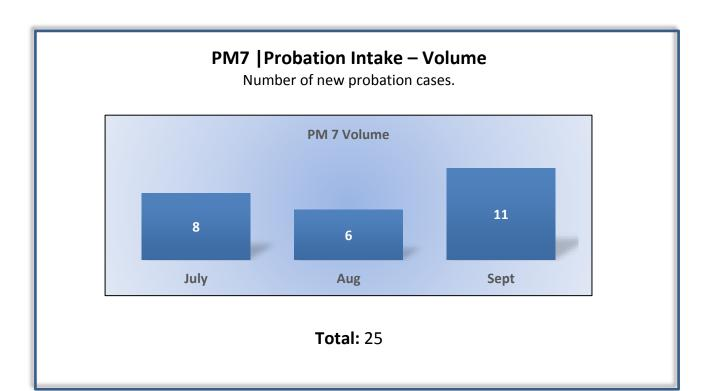
#### PM4 | Formal Discipline - Cycle Time<sup>2</sup>

Average number of days to close cases transmitted to the Attorney General for formal disciplinary action. This includes formal discipline, and closures without formal discipline (e.g., withdrawals, dismissals, etc.).



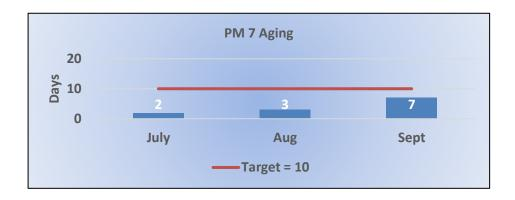
**Target Average:** 540 Days | **Actual Average:** 668 Days

<sup>&</sup>lt;sup>2</sup> Due to rounding, there might be small discrepancies between the PM4 "Actual Average", and the sum of the individual case stages (i.e., Intake time + Investigation time + Pre-AG Transmittal time + AG time).





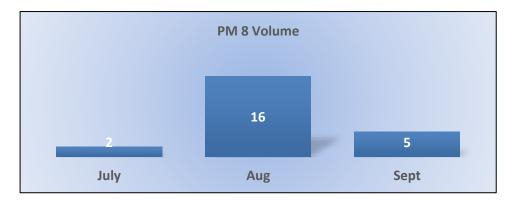
Average number of days from monitor assignment, to the date the monitor makes first contact with the probationer.



**Target Average:** 10 Days | **Actual Average:** 4 Days

#### PM8 | Probation Violation Response - Volume

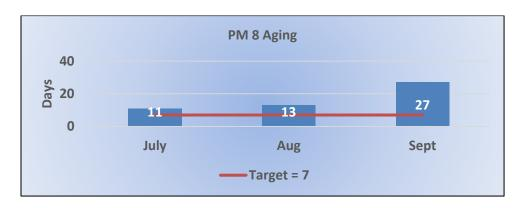
Number of probation violation cases.



Total: 23

### PM8 | Probation Violation Response - Cycle Time

Average number of days from the date a violation of probation is reported, to the date the assigned monitor initiates appropriate action.



Target Average: 7 Days | Actual Average: 16 Days